





INSTRUCTION MANUAL



67106-75

#### CONTENTS

Specs	.3
Parts Diagram	.4
Setup	.5

#### **TOOLS NEEDED**

• Box Cutters / Utility Knife

# MADE IN THE USA



Our American made products are engineered, manufactured and assembled in Archbold, OH using USA made steel.



#### Expect More, get More. FROM GRANITE INDUSTRIES

- Exceptional quality and service on every single product.
- Professional grade designs by our in house engineers.
- Industry leading warranties.
- Family owned and operated in the USA.

To view more products from American Cart & Rack scan the QR code with your phone or visit AmericanCartAndRack.com

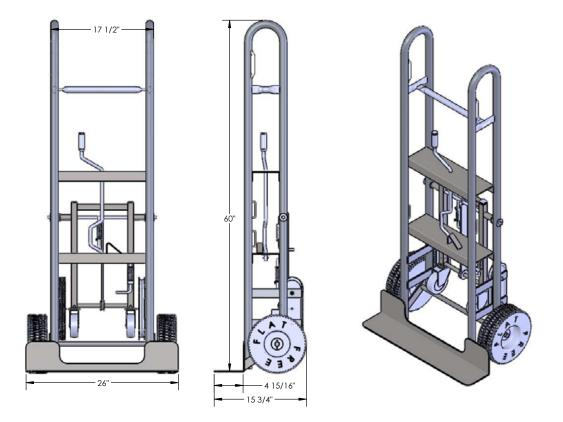


#### WARRANTY

3 Year Limited Warranty. Carts, excluding any finishes, casters and wheels are warranted for three (3) years from date of original purchase. Casters and wheels are warranted for 90 days from date of original purchase. We will repair, without charge, any defect due to faulty material or workmanship. These warranties do not cover failures due to abuse, misuse, improper installation, accidental damage or when repairs or modifications have been made or attempted to be made by anyone other than Granite Industries. Any defective products that meet warranty specifications and Granite Industries approval, may be returned to the factory to be repaired or replaced free of charge. (Granite Industries will pay to ship replacement item(s) to the customer; however the customer is responsible for shipment of products to the factory.) This remedy is the sole remedy in contact, tort or otherwise, and Granite Industries is not liable for incidental. consequential or special damages. These warranties give you specific legal rights, and you may have other rights which vary from state to state. Should you have any questions, contact Granite Industries (Proof of purchase may be required).

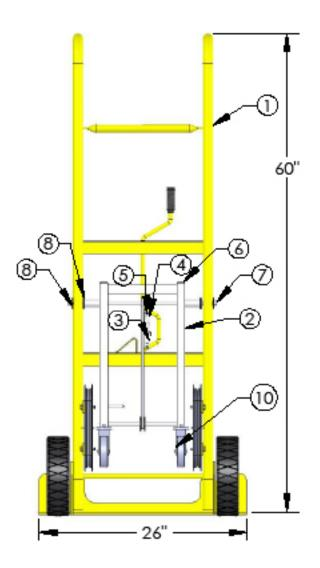


Customer Service 877-447-2648 M-F, 8am - 5pm EST



Overall Dimensions:	W:	26″	D:	48″	H:	49″
Foot Plate:	W:	26″	D:	5″		
Weight:	80 lb	DS.	Сар	acity:	600	lbs.

\*Measurements taken with the cart on 4 wheels.



ITEM NO	QTY	PART NO	DESCR	IPTION
1	1	67101	CART 67101	
2	1	MI-12-2081	WELDMENT FOLD OUT WHEELS	
3	2	MI-04-0068	BAR RD HR 3/8" x 8"	
4	2	PI-14-0001	G-PIN SPRING	
5	2	PI-01-0004	PIN-ROLL 3/16" x 1"	
6	2	PI-04-0104	1" Square Tube Cap - black	
7	1	MI-04-0493	BAR RD CR 1/2" x 18 1/2"	
8	6	PI-01-0002	WASHER-USS FLAT 1/2" PLATED	
9	2	PI-01-0073	PIN-COTTER 5/32" x 3/4"	
10	2	PI-06-0044	SSC-4 RUBBER MOLD ON TREAD	
11	2	PI-01-0068	WASHER-LOCK 1/2" PLATED	
4	2	PI-06-0115	10" WHEEL WITH STEEL HUB	


### **REAR WHEEL SETUP**



Pull the spring loaded lock down located on the back of the cart that holds the support bar in place.



Swing the support bar downwards.



Lift up on the rear wheel assembly.

the cart. Be sure it locks back into place.

## TIE STRAP SETUP



## NOTES:




#### **GRANITE INDUSTRIES**

595 EAST LUGBILL ROAD 877-447-2648 SUPPORT@GRANITEIND.COM